



System Interactions

Making the Heart of Systems More Visible

William D. Schindel

ICTT System Sciences schindel@ictt.com



GLRC 2013: Leadership Through Systems Engineering

Copyright © 2013 by William D. Schindel Permission granted to INCOSE to publish and use.

Abstract

- This presentation argues that the most fundamental concept of systems receives less explicit attention than deserved in typical approaches to systems projects and life cycles. That fundamental concept is the notion of System Interactions. While not completely invisible in typical systems engineering processes, Interactions frequently seem to lurk just below the surface of system representations and engineering deliverables. This is true in Model-Based Systems Engineering (MBSE) as well as its predecessors. The cost of this "fog" is both missed opportunities and unpredicted problems or surprises.
- By making Interactions the explicit heart of systems representations, the author has
 observed dramatic improvement in the ability of individuals and teams to analyze,
 understand, and communicate critical systems information. This approach has been verified
 across domains including mil/aerospace, automotive, construction, telecommunications,
 medical/health care, advanced manufacturing, and consumer products. In addition, it firms
 up the scientific basis for systems engineering, because the physical laws of the hard
 sciences are virtually all statements about physical interactions.
- This presentation is for systems planners, engineering practitioners, system thinkers, and leaders. It includes a review of commonplace System Interactions in real systems, how they appear and don't appear in typical engineering representations, and the practical impacts of this gap. It also includes examples of how this can be addressed within typical engineering and life cycle processes. The result is improved understanding, earlier awareness, and better project and life cycle performance.



CROSSROADS OF AMERICA

GLRC 2013: Leadership Through Systems Engineering

Contents

- Motivating challenges
- A different view emerging from MBSE / PBSE
- The fundamental definition of "System"
- Lessons from 300 years of science
- Example uses of this approach
- Implications: What you can do
- References



3

Motivating Challenge:

1. Discovering System Requirements

- Traditional historical view:
 - Requirements are prose statements whose structure, grammar, and clarity are important (atomic, objective, testable, etc.)
 - Requirements are about "what", not "how"
 - "Functional" requirements are only a subset of all the requirements for a system
 - Requirements are derived from understanding of stakeholder needs
- These are all valid in context, but the typical experience under this approach includes the following sub-optimal outcomes:
 - Different people reading the same requirements document have different interpretations of what it says
 - Evaluating the completeness and consistency of a requirements document depends heavily on subject matter experts, and subjective judgments
 - Overlooked requirements are sometimes discovered later than we'd like
 - Design constraints are sometimes mistaken as requirements

Motivating Challenge:

2. Unexpected system problems caused by environmental systems, including humans

- Traditional historical view:
 - I am responsible for my system's design—someone else is responsible for the design of other nearby systems
 - We document the expected roles of human users/maintainers after the design is far enough along
- These are likewise valid in context, but typical experience includes:
 - An external system caused unexpected problems for the system I designed
 - Human users/operators/maintainers lack of awareness or skills are causing problems for my system

Motivating Challenge:

3. Understanding causes of emergent behavior

- Traditional historical view:
 - System designs (the "how") should satisfy system requirements (the "what")
 - The satisfaction of requirements is verified by a combination of design review and testing (including simulation)
 - Subject matter expertise / experience with the technology is central to assessing whether a design is likely to conform to requirements
- These are likewise valid in context, but typical experience includes:
 - Systems exhibit some behaviors that were not expected, in functionality, performance, usability, reliability, etc.
 - System components interact with each other in unexpected ways, with emergent consequences discovered late
 - Changes to existing designs cause unexpected negative consequences that are discovered later than we'd prefer



GLRC 2013: Leadership Through Systems Engineering

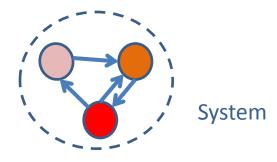
A different view, emerging from MBSE / PBSE

- The rise of model-based SE methods adds to the arsenal we have for addressing those concerns.
- Converting to a model-based representation may help, but does not by itself assure an answer:
 - But, a model-based approach that is based on explicit <u>interaction</u> models for requirements and design can make a tremendous difference.
 - Repeating, holistic Patterns of these are likewise clearer.
 - A note of caution: Not all model-based approaches necessarily include the following discipline.



The Fundamental Definition of "System"

• Definition: A <u>system</u> is a set of interacting components:



- By "interact", we mean one component changes the state of another, through physical exchange of energy, force, mass, or information. (The last of these is really a case of the first three.)
- By "state" of a component, we mean a property of the component in time that influences its behavior in future interactions.
- Notice the circularity of these definitions (relational model).

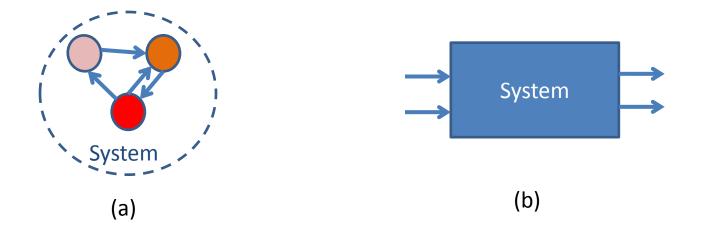


CHADTER

8

Compared to a traditional view

Two different starting points for defining <u>System</u>:



 What seems like a small difference of perspective turns out to be fundamental to thinking about systems.



GLRC 2013: Leadership Through Systems Engineering
















Schrodinger



Newton




Galileo

Interactions: Lessons from 300 years of science

- The physical laws discovered by science are all descriptions of <u>interactions</u>!
- Each engineering discipline (ME, EE, ChE, etc.) is based upon those scientific laws.
- We ask the same of Systems Science, as a basis for Systems Engineering.
- Bringing Interactions front and center in Systems Engineering improves our capabilities.



Bohr



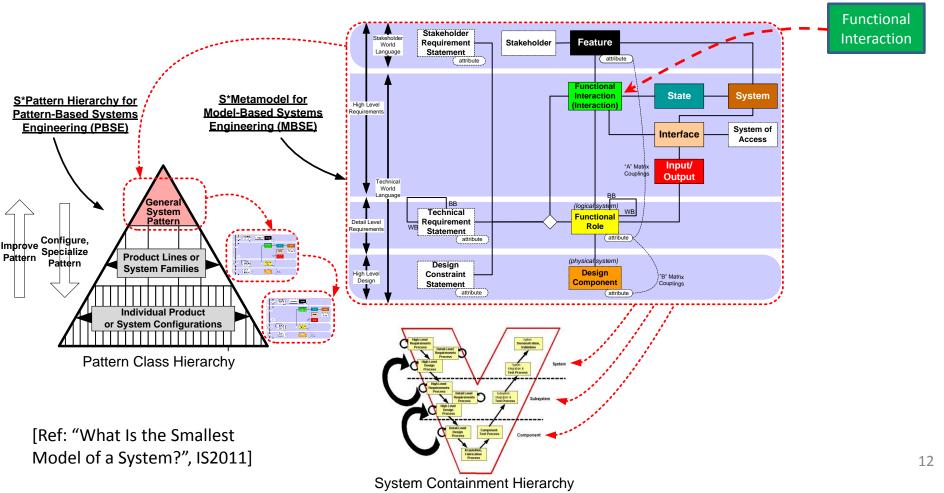
Feynman

Connections to MBSE, PBSE

- The rise of Model-Based Systems Engineering (MBSE) offers a great opportunity to make physical interactions more explicit:
 - Indeed, these interactions can be glimpsed surfacing in Interaction Diagrams of various types, in SysML and other languages;
 - However, Interactions are not necessarily identified as <u>fundamental objects</u> in these models, missing an opportunity;
 - By treating Interactions as fundamental classes, along with their relationships to other classes likewise fundamental, new insights and payoffs follow;
 - Although SysML and other modeling languages <u>allow</u> us to make Interactions explicit, they don't necessarily <u>force</u> it to happen.
 - What is the smallest model of a system necessary for practical engineering?

Connections to MBSE, PBSE

- That is why the (language independent) S*Metamodel, explicitly emphasizes <u>Functional</u> <u>Interaction</u> as a fundamentally coordinating class relating other information—and it is readily included in SysML or other models.
- PBSE is likewise explicit in its representation of Patterns of Interactions, as would be the case in the physical sciences.



Example uses of this approach

- 1. System requirements discovery
- 2. Unexpected system problems caused by environmental systems, including humans
- 3. Understanding causes of emergent behaviors



CHAPTER

GLRC 2013: Leadership Through Systems Engineering

13

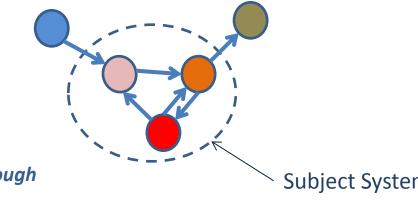
1. Discovering System Requirements

(We are referring here to the <u>technical system requirements</u> consumed by design & verification processes—not stakeholder requirements, from which they might have been derived.)

- Interactions-based view:
 - All system Requirements are descriptions of external system Interactions
 - System Requirements may be discovered by discovering Interactions, which are easier to find in a systematic way
 - Requirements statements (even though in prose and subject to typical requirements writing stylistic advice) take on a new interpretation that makes it easier to think about the content of each statement—including spotting design constraints and separating them
 - Requirements have a more objective basis for understanding in a common way across those who read them
 - Evaluating the completeness and consistency of Interaction-based
 Requirements is more practical to do in a systematic way
- Let's see why this is so . . .

"Black Box" System Requirements

- All system Requirements are descriptions of external system Interactions:
 - System Requirements can describe only behavior.
 - Only external behavior is of interest: "Black Box" Requirements (see case [3] later below for "White Box" Requirements generated in design).
 - The only way that behavior can be external is as Interactions with external actors.
 - In the universe we know, those Interactions can only be exchange of energy, force, mass, or information (the latter being carried by the first three).
 - For the Subject System boundary below, where does that behavior appear?





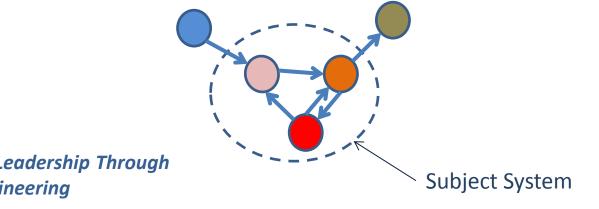
CHAPTER

GLRC 2013: Leadership Through Systems Engineering

Subject System

Reminder: Why are "requirements" treated that way?

- For very practical "commercial" reasons:
 - Requirements tell us what a "replacement" system would have to do, if we were to "drop it in place", to replace a previous successful system.
 - Likewise, what a candidate design must externally satisfy.
 - That is, in a practical sense, they would be indistinguishable from the outsideor if different in behavior, then sources of possible impacts.
 - This is the eminently pragmatic, commercial reason for this approach.
 - And, it leaves us free to separately describe other issues:
 - The value / utility landscape of stakeholders, placing value on that external behavior
 - The internal design of the system, <u>producing</u> that external behavior.



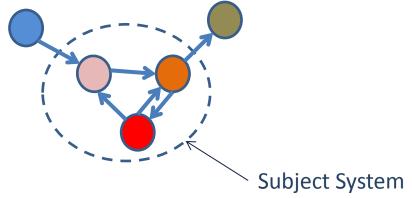


CHAPTER

GLRC 2013: Leadership Through Systems Engineering

Reminder: Why are "requirements" treated that way?

- So:
 - Requirements need only (and can only) tell us the Input-Output Behaviors of our system
 - How the Outputs are "related" to the Inputs, as to quantity, time, or other parameterized aspects
 - Requirements as transformations of Inputs to Outputs



[Ref: "Requirements Statements Are Transfer Functions", IS2005]



CHAPTER

GLRC 2013: Leadership Through Systems Engineering

CROSSROADS OF AMERICA

So, if we can <u>find all the Interactions</u>, we can <u>find all the Requirements</u>!

- This turns out to be a very powerful insight, because it moves the problem to something we can do very systematically.
- External Interactions may be sought out in three contexts:
 - <u>Domain Actor /Interface Trace</u>: Trace through the external interfaces / external actors, seeking out the interactions of the subject system with each of those actors. This tells us "who" or "what" the system interacts with externally.
 - <u>State / Mode Trace</u>: Trace through the states / modes / situations of the subject system, seeking out the interactions that occur during each state / mode / situation. This tells us "when" the system interacts externally. (*)
 - <u>Stakeholder Feature Trace</u>: Trace through the stakeholder features / value packages of the subject system, seeking out the interactions that directly deliver each feature / value package. This tells us "why" (in a value sense) the system interacts as it does.

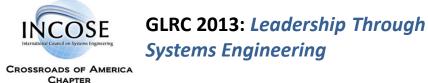


CHAPTER

GLRC 2013: Leadership Through Systems Engineering (*) The State / Mode Trace cross section is akin to the structure of Use Cases (i.e., situational).

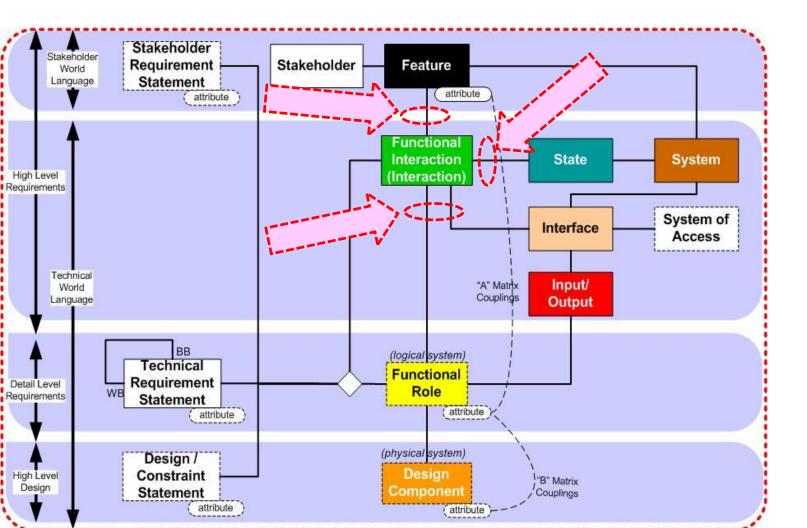
How to find all the Interactions?

- Each of those three contexts should produce exactly the same list of Interactions:
 - However, it is typically more likely to discover some of the Interactions first in one of these contexts, thereafter locating it in the other contexts.
 - This builds a more complete set of Interactions—and therefore Requirements.



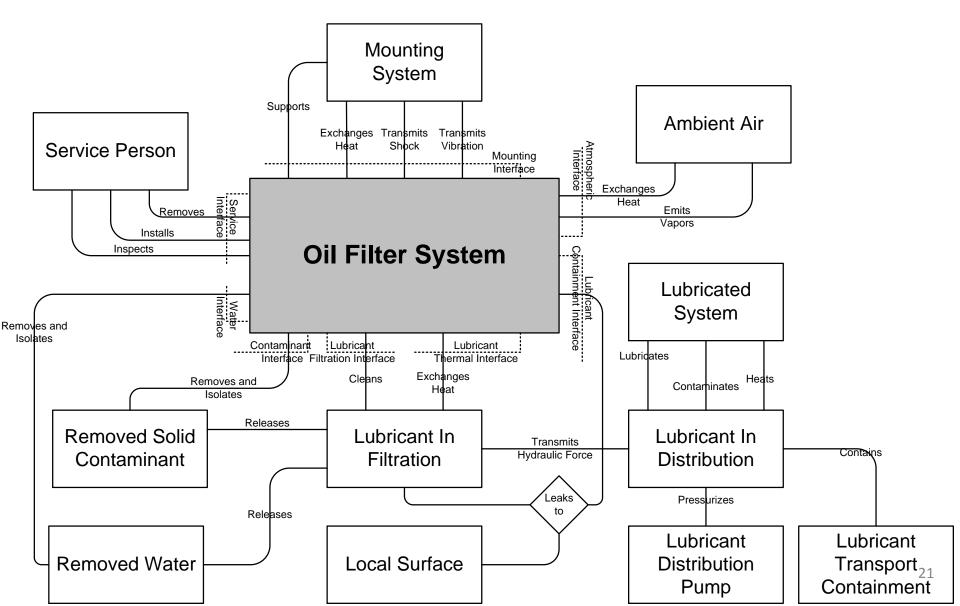
How to find all the Interactions?

• The three traces to Interactions, seen in the S*Metamodel:



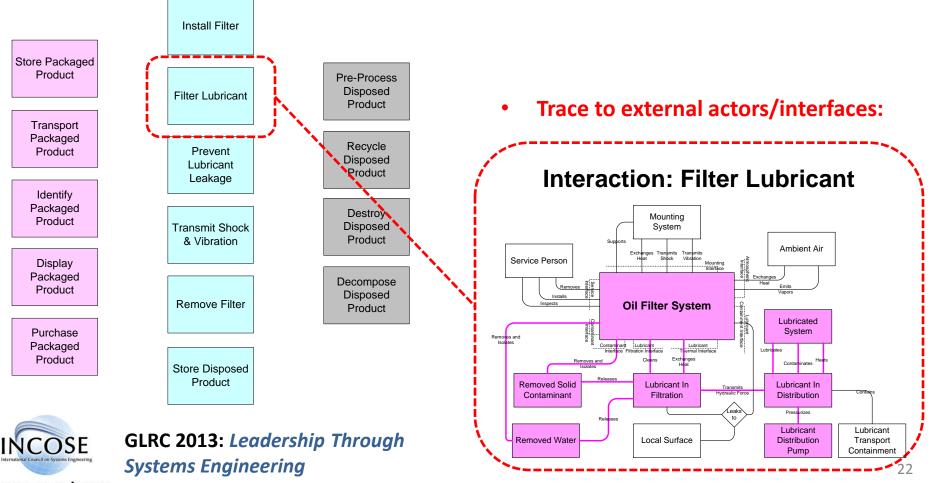
A Simple Example: Oil Filter

• Domain Model shows all external actors/interfaces, over life cycle:

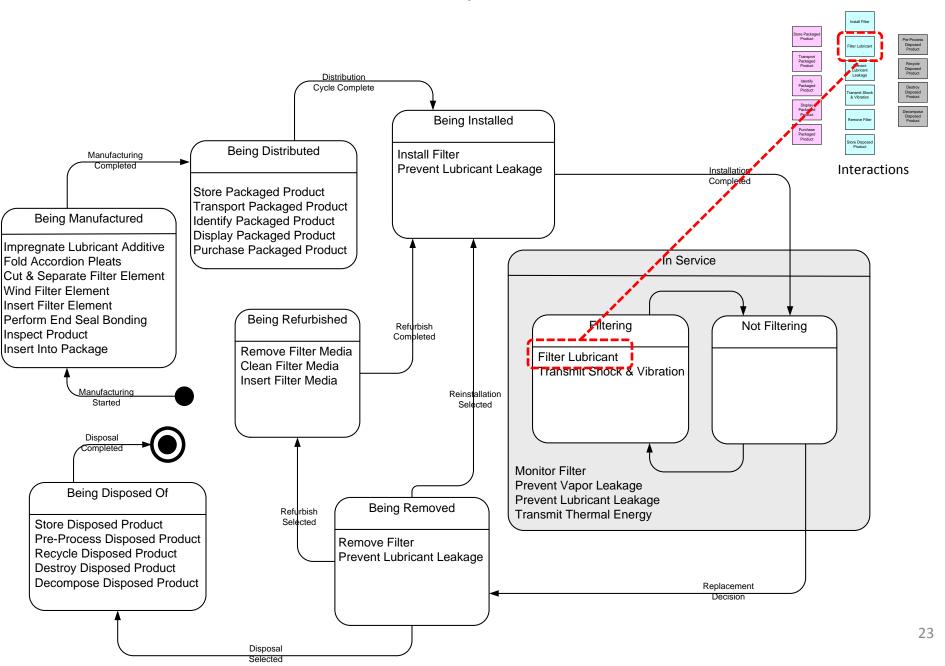


A Simple Example: Oil Filter

Interactions Model (explicit objects)

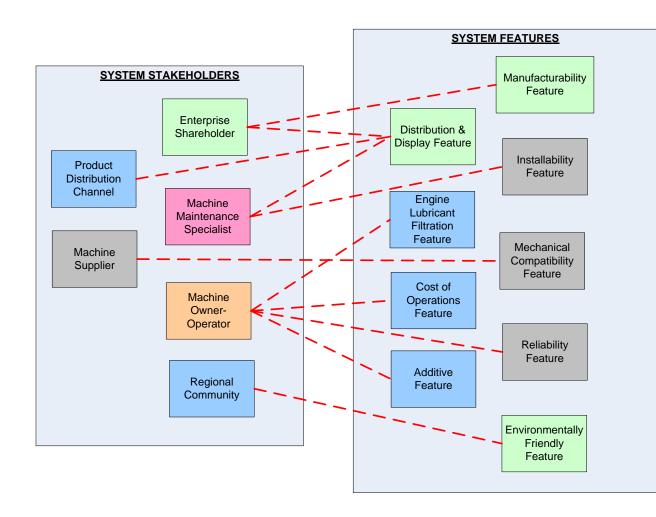


CROSSROADS OF AMERICA CHAPTER • State Model shows all life cycle states / modes / situations:



A Simple Example: Oil Filter

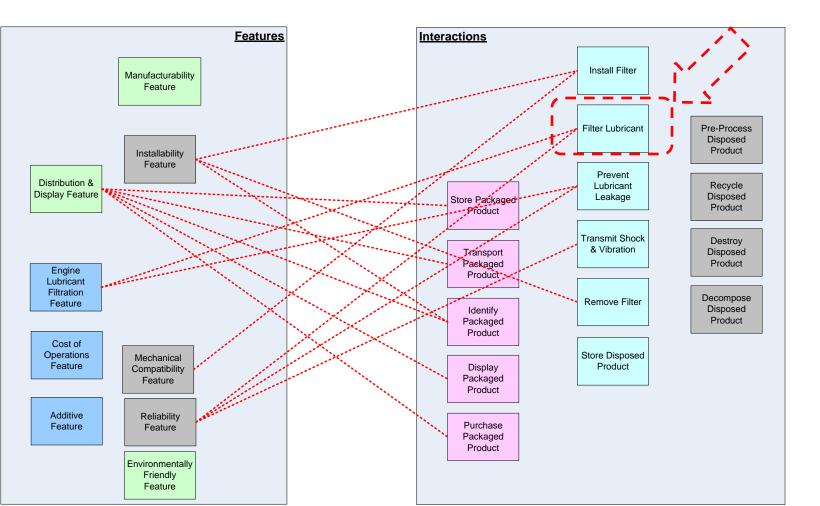
- Stakeholder Feature Model shows all life cycle stakeholders/features
 - Formalizes Stakeholder Requirements in stakeholder language, creating a value / fitness / utility trade space:



Each Feature also has Feature Attributes further quantifying Stakeholder value issues.

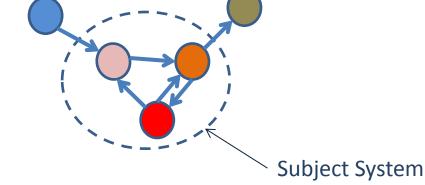
A Simple Example: Oil Filter

• Trace of Interactions to Stakeholder Features:



Are there "other" requirements?

- It is somewhat traditional to divide requirements into categories, such as "functional" and "non-functional"
 - With "non-functional" including reliability, capacity or performance, etc.
- Categorization of requirements is fine, but should not obscure the physical fact that:
 - <u>All</u> system requirements are descriptions of externally-visible behavior, including reliability, capacity, or otherwise
 - <u>All</u> system requirements describe behavior during interactions of the system with external actors—including reliability, capacity, or otherwise



26



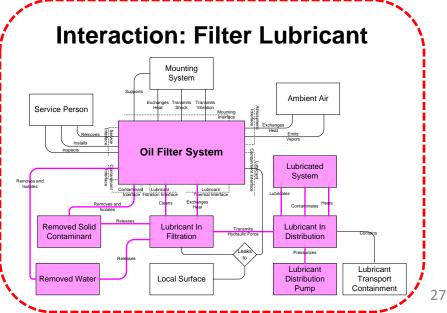
CHADTER

GLRC 2013: Leadership Through Systems Engineering

Appearance of Requirement Statements: Examples

OF-50: "For a <u>Return Lubricant</u> stream of [Lubricant Viscosity Range] and [Lubricant Pressure Range], the Oil Filter shall separate <u>Filtered</u> <u>Contaminant</u> particles from the <u>Lubricant</u> output stream, according to the [Filter Particle Size Distribution Profile]."

OF-51: "The Oil Filter shall operate at lubricant pressure of [Max Lubricant Pressure] with structural failure rates less than [Max Structural Failure Rate] over an in-service life of [Min Service Life]."



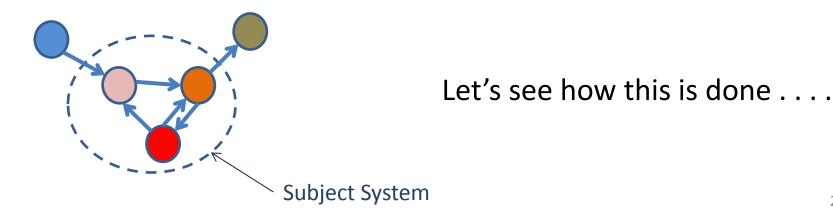


CHAPTER

GLRC 2013: Leadership Through Systems Engineering Next Illustrative Problem Addressed

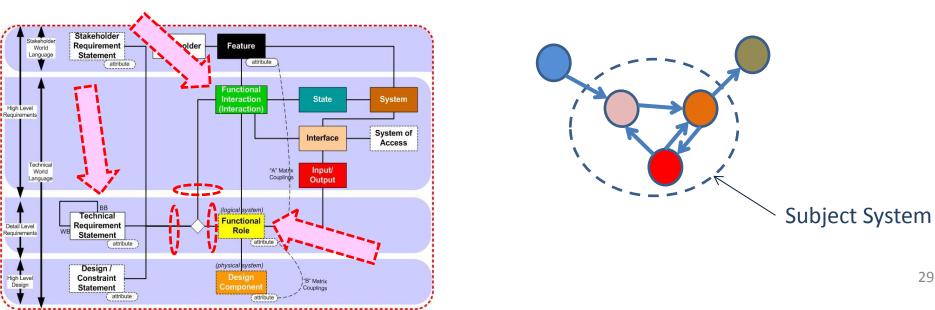
2. Unexpected system problems caused by environmental systems, including humans

- Interactions-based view :
 - The expected behavior of systems that can impact my system can be more readily and clearly defined, for verification in advance with the responsible parties
 - The expected behavior of human users/ maintainers can be more readily and clearly defined, for early verification as to feasibility, as well as creation of training and documentation



Interaction Models Can Coordinate System Compatibilities

- Interactions emphasize the idea that the two (or more) actors participating in the Interaction each have "roles" to play in the overall outcome.
- If one of these actors meets its requirements, but the other does not (even if external), the overall result can be bad—because of the emergent Interaction.
- Whether you call an external actor's expected behavior "requirements" or "assumptions", the same point applies.
- The key point is that these component behaviors are associated with a common entity (the Interaction) for coordination purposes.





Example

Interaction	Role	Requirement (Required or Assumed Behavior)
Filter Lubricant	Oil Filter System	For a <u>Return Lubricant</u> stream of [Lubricant Viscosity Range] and [Lubricant Pressure Range], the Oil Filter shall separate <u>Filtered</u> <u>Contaminant</u> particles from the <u>Lubricant</u> output stream, according to the [Filter Particle Size Distribution Profile].
Filter Lubricant	Lubricant in Filtration	The Lubricant in Filtration shall have viscosity within the [Lubricant Viscosity Range].
Filter Lubricant	Lubricant Distribution Pump	The Pump shall maintain oil pressure within the [Lubricant Pressure Range].
Install Filter	Oil Filter System	The Oil Filter shall be manually installable in ten minutes or less, using only a screwdriver.
Install Filter	Oil Filter System	The Oil Filter shall have installation instructions printed on its exterior surface, in English
Install Filter	Service Person	The Service Person shall have the visual acuity and hand strength of an average 40 year old adult.
Install Filter	Service Person	The Service Person shall be capable of reading English at the tenth grade level.



GLRC 2013: Leadership Through Systems Engineering

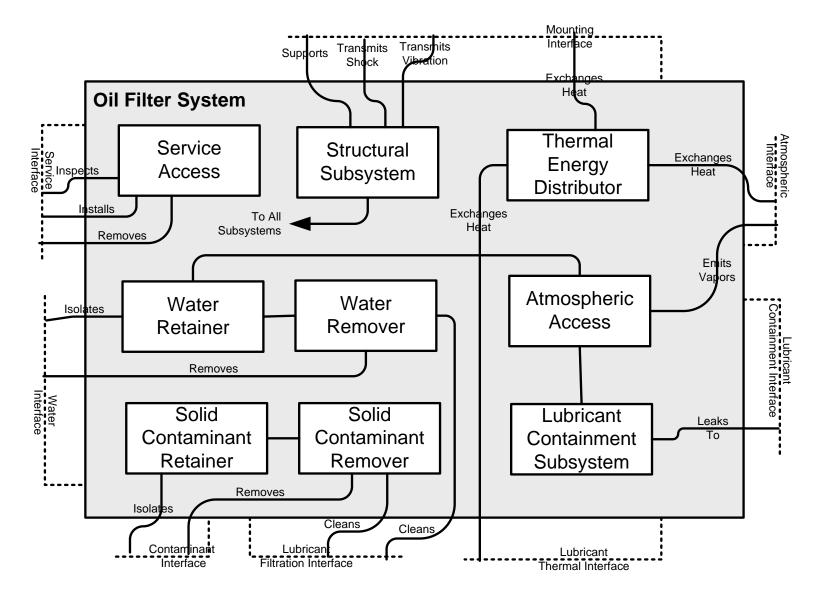
CROSSROADS OF AMERICA CHAPTER Next Illustrative Problem Addressed

3. Understanding causes of emergent behavior

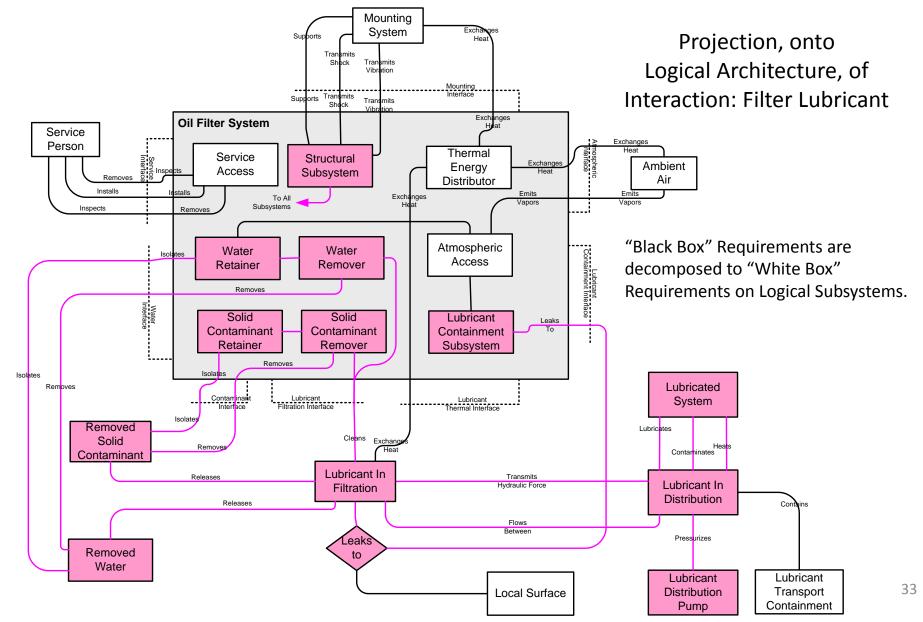
- Interactions-based view:
 - "Whats" are more objectively differentiated (as external physical Interactions), from "hows" (as internal or other aspects).
 - Internal Interactions can be systematically discovered and analyzed, and are the basis for all emergent external behavior
 - Design review is put on a more technical, objective, and transparent / explicit basis by Interaction models
 - Subject matter expertise and experience can be significantly leveraged with explicit Interaction Patterns
 - Proposed changes to designs can be more systematically analyzed in terms of their likely impacts.
- Let's see why the above are so . . .



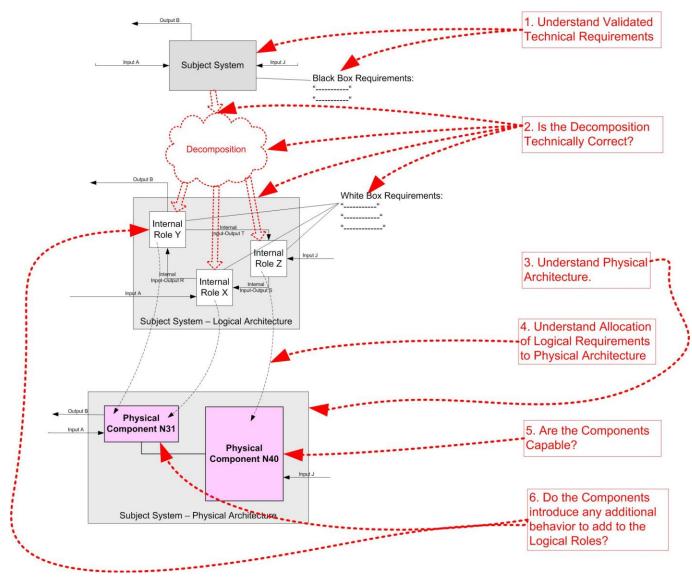
Logical Architecture Model Provides a Decomposition of External Behavior, Before Allocations to Physical Entities



Projection of External Interactions onto Logical Architecture Provides a Framework for Analysis of Internal Interactions

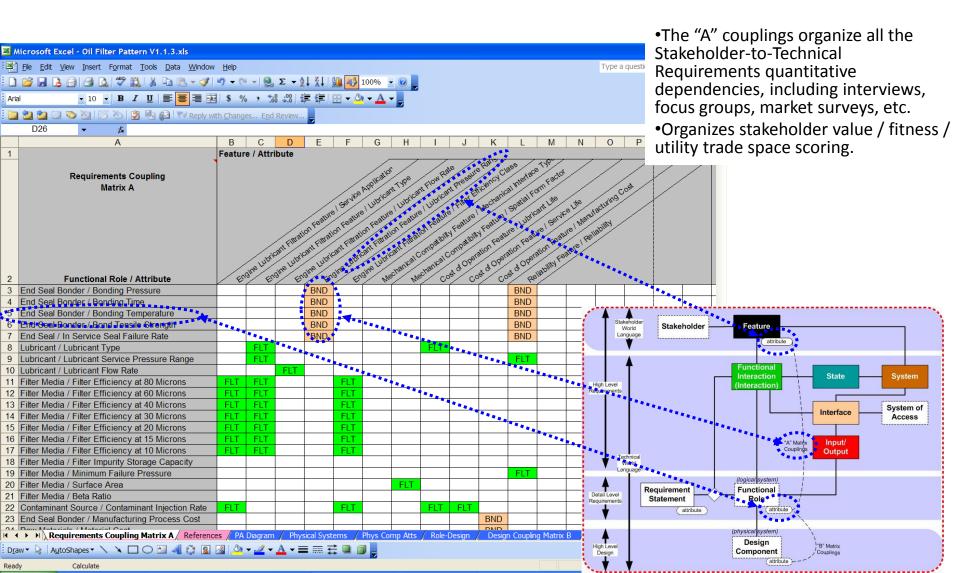


Facilitates Improved Design Review: For Each Interaction . . .

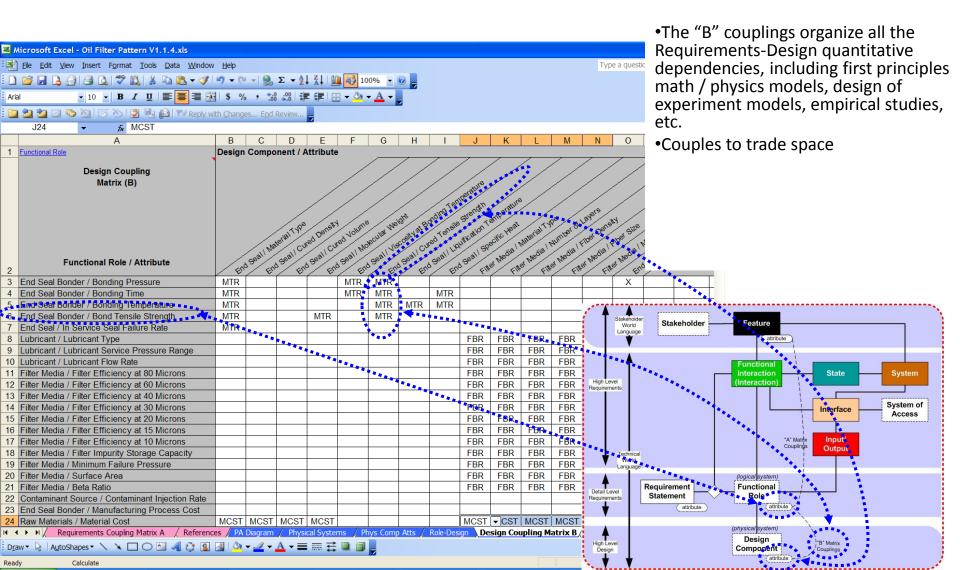


Note that pure traditional Requirement Statement decomposition is weaker than modeling Interactions between subsystems, which generates the same decompositions but also the interactions that connect them.

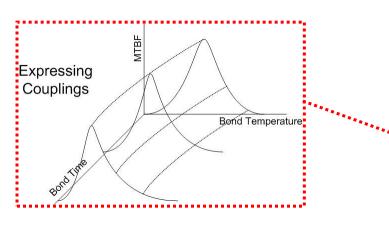
Attribute (Parameter) Couplings--Requirements

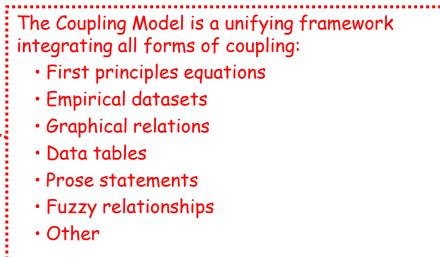


Attribute (Parameter) Couplings--Design

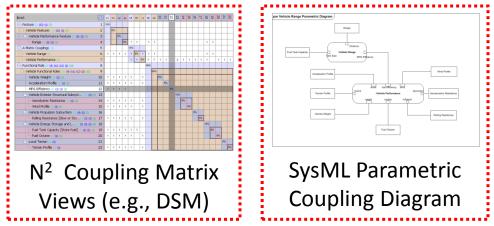


Parameter Coupling Views: DSM and Coupling Representation





Note that informal use of the term "interactions" for such couplings can be confusing. These couplings are dependencies between parameters, and are not physical interactions between entities.



Implications: What you can do

- Identify the external interactions for your system
 - Check their completeness by tracing each interaction to external Actors/Interfaces, States, and Stakeholder Features
 - Adjust each of the three lists until they include the same Interactions
- Create Requirements Statements for each Interaction:
 - Each should describe the expected input-output relationships during that Interaction
 - You can also list the Requirements (Assumptions) of the external Actors during the same Interactions
- Applies to both new and existing (reverse engineered) systems:
 - There is a high likelihood of finding opportunities to improve understanding and communication.
- Let us know how you do, and good luck!



References

- 1. W. Schindel, "Requirement Statements Are Transfer Functions: An Insight From Model-based Systems Engineering", *Proceedings of INCOSE 2005 International Symposium*, (2005).
- 2. W. Schindel, "What Is the Smallest Model of a System?", *Proc. of the INCOSE 2011 International Symposium*, International Council on Systems Engineering (2011).
- 3. W. Schindel, "Systems of Innovation II: The Emergence of Purpose", *Proceedings of INCOSE 2013* International Symposium (2013).
- 4. W. Schindel, S. Peffers, J. Hanson, J. Ahmed, W. Kline, "All Innovation is Innovation of <u>Systems</u> : An Integrated 3-D Model of Innovation Competencies ", Proc. of ASEE 2011 Conference (2011).
- 5. W. Schindel, "Pattern-Based Systems Engineering: An Extension of Model-Based SE", INCOSE IS2005 Tutorial TIES 4, (2005).
- 6. J. Bradley, M. Hughes, and W. Schindel, "Optimizing Delivery of Global Pharmaceutical Packaging Solutions, Using Systems Engineering Patterns" Proceedings of the INCOSE 2010 International Symposium (2010).
- 7. W. Schindel, and V. Smith, "Results of applying a families-of-systems approach to systems engineering of product line families", SAE International, Technical Report 2002-01-3086 (2002).
- 8. W. Schindel, "The Impact of 'Dark Patterns' On Uncertainty: Enhancing Adaptability In The Systems World", INCOSE Great Lakes 2011 Conference, Dearborn, MI, 2011.
- 9. W. Schindel and T. Peterson, "Introduction to Pattern-Based Systems Engineering", *Proceedings of the INCOSE 2013 International Symposium*, June, 2013.
- 10. INCOSE Systems Engineering Handbook: A Guide for System Life Cycle Processes and Activities, Version 3.2, International Council on Systems Engineering (2010).





Speaker

Bill Schindel (<u>schindel@ictt.com</u>) is president of ICTT System Sciences (www.ictt.com), a systems engineering company. His 40-year engineering career began in mil/aero systems with IBM Federal Systems, Owego, NY, included service as a faculty member of Rose-Hulman Institute of Technology, and founding of three commercial systems-based enterprises. He has led and consulted on improvement of engineering processes within automotive, medical/health care, manufacturing, telecommunications, aerospace, and consumer products businesses. Schindel earned the BS and MS in Mathematics. At the 2005 INCOSE International Symposium, he was recognized as the author of the outstanding paper on Modeling and Tools, and currently co-leads a research project on the science of Systems of Innovation within the INCOSE System Science Working Group. Bill is an INCOSE CSEP, president of the Crossroads of America INCOSE chapter, and general chair of the INCOSE Great Lakes Regional Conference for 2013.



GLRC 2013: Leadership Through Systems Engineering